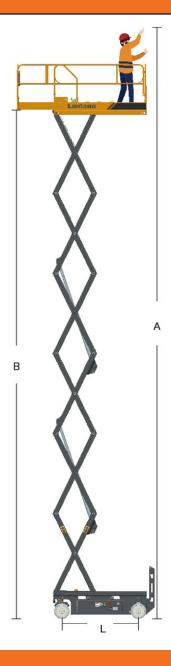
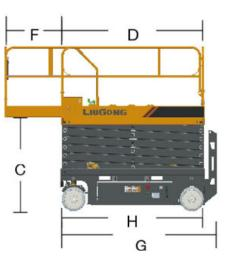
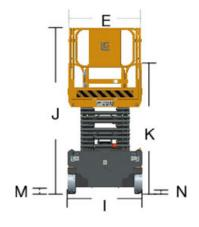


SPECIFICATIONS

Si	ze	
4	Max. work height	46 ft
)	Max. platform height	39 ft
)	Min. platform height	5 ft
t	Platform length	89.8 in
Э	Platform width	45.3 in
f	Max. platform extension length	35.4 in
9	Overall length	98 in
h	Overall length (without ladder)	90.2 in
I	Overall width	47 in
J	Overall height (rails up)	103.5 in
<	Overall height (rails down)	81.5 in
l	Wheelbase	74 in
n	Ground clearance (stowed)	3.9 in
า	Ground clearance (raised)	0.8 in
Pe	erformance	
Rated load on working platform		706 lb
Safe working load on extended platform Max. number of workers		265 lb 2
Drive speed (raised)		0.4 mph
Turning radius (inside)		0 in
Turning radius (outside)		91 in
Raising/falling time		60/55 s
Max. gradeability		25%
Max. working slope (lateral/vertical)		X1.5°/Y3°
Tire size		15x5
)C	ower	
Drive motor		2 hp
Battery		300 Ah
Ch	arger	240V30A
W	eight	
Tot	al weight	6,990 lb







COMPLIANT WITH ANSI/SAIA STANDARDS

INCLUDED FEATURES

STANDARD FEATURES

Standard longitudinal forklift sprocket hole

Charging protection system

Standard lateral forklift sprocket hole

Adjustable extension platform

Pothole inspection and protection system

All motion alarm

Emergency descent system

Drop anti-clip function

Side anti-collision function

Auto brake system

200 V power supply

Emergency stop button

Proportional control

Flashing amber beacon

Drivable at full height

Folding guardrails

Over tilt protective system

SAFETY AND INTELLIGENCE

Intelligent control system

Real-time monitoring of equipment status

Multiple security protection to ensure personnel safety

Intelligent charging system to extend the battery service life

MAINTENANCE FRIENDLY

Self-lubricating sleeve, no lubrication required

Rotary tray on left and right sides, easy maintenance

Fault code indication to facilitate troubleshooting

EASY TO CONTROL

Drivable at full height to improve working efficiency

The proportion drops and the descent moves slowly

Two-way standard forklift hole, easy to load, unload, and transport

ACCESORIES & OPTIONS

Platform working Lights

Maintenance-free battery

Wireless remote control system

Lithium battery

Airline to platform



EMERGENCY LOWERING SYSTEM



EXTENDED PLATFORM



SWING-OUT TRAY



FOLDING GUARDRAILS



ACOUSTO-OPTIC WARNING LIGHTS



SAFETY OVERHAUL BRACKET



MAXIMUM GRADEABILITY 25%



STEERING SYSTEM

EXCLUSIVELY FOR DEALER