S LIUGONG NORTH AMERICA

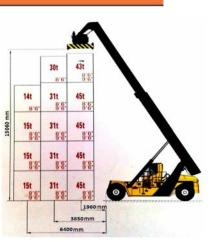
CLG-2450H

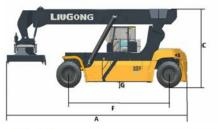
Cummins 164,400 355hp 49.5 FT X12 74,500kg 265kW	ENGINE	OPERATING WEIGHT	GROSS POWER	MAX LIFTING HEIGHT	
X12 74.500kg 265kW	Cummins	164,400	355hp	49.5 FT	
	X12	74,500kg	265kW		




SPECIFICATIONS

GENERAL						
Model		CLG2450H				
Power type		Diese				
Rated capacity		99,210 lb (45,000) kg				
Service Weight		164,244 lb (74,500) kg				
CAPACITY						
Extend Distance /	Row 1	77.3 / 45 (8' 6" / 9' 6" 4 layer), 43 (5 layer)				
Max.Capacity (in/t)	Row 2	150.1 / 32 (8' 6" / 9' 6" 4 layer) , 30 (8' 6" 5 layer)				
	Row 3	248.6 / 16 (8' 6" / 9" 6" 3 layer), 14 (8' 6" 4 layer)				
DIMENSIONS						
Max. Lifting Height		49 ft 5 ir				
Max. Elevation Angle of Lazy Arm	А	59 deg				
Overall Length	В	38ft 3 ir				
Overall Width	C (at	retracted spreader/ front wheels) 238 in / 164 ir				
Overall Height		188 in				
Wheelbase	F	256 ir				
Tread Width (front / rear)	D/E	119 in / 111 ir				
Turning Radius		334.6 ir				
Ground Clearance	G	13.8 ir				
PERFORMANCE						
Travel Speed (unloaded/loaded)		16.8mph / 14.2mph				
Max. Gradeability / Max. Drawbar	Pull	39.5% / 328 kN				
SYSTEM						
Engine Manufacturer		Cummins				
Model		X12				
Туре		Electronic injection				
Displacement		11 Liter				
Rated Power		355hp/2,000rpn				
Max. Torque		1,373 ft lb/1,400				
Transmission Manufacturer		ZF				
Transmission Model		5WG261				
Туре		Hydraulic transmissior				
Control Type		Powershif				
Gears (Front/Rear)		5/3				





EXCLUSIVELY FOR DEALER



STANDARD CONFIGURATION

- Engine Electronic Control
- · Electric proportional temperature control water cooling system
- Brake oil radiator
- Hydraulic drive (with torque converter)
- Gear output clutch
- Electric control shift
- Automatic gear shifting
- CAN-Bus Communication
- No wheel rim
- Control valve electric proportional servo control
- Control valve balance control
- Electric proportional temperature control hydraulic oil cooling
- Reverse Sensor
- Steering wheel position display
- Steering lights automatically turn-off
- Cold and warm air conditioner
- Overload protection
- Slope lifting prohibitation
- Steering wheel protection
- Turning speed-limit

LGNA-2450-ENG-L

The LiuGong series of logos herein, including but not limited to word marks, device marks, letter of alphabet marks and combination marks, as the registered trademarks of Guangxi LiuGong Group Co., Ltd. are used by Guangxi LiuGong Machinery Co., Ltd. with legal permission, and shall not be used without permission. Specifications and designs are subject to change without notice. Illustrations and pictures may include optional equipment and may not include all standard equipment. Equipment and options vary by regional availability. LiuGong Construction Machinery N:A., LLC.

22220 Merchants Way - Suite 100 Katy, Texas 77449